# Injury prevention and control: reflections on the state and the direction of the field

Maria Segui-Gomez MD, ScD,(1) Mathew Miller MD, ScD(2)

Segui-Gómez M, Miller M.
Injury prevention and control:
reflections on the state and the direction of the field
Salud Publica Mex 2008;50 suppl 1:S101-S111.

.4.....4

#### **Abstract**

**Objective.** To provide an assessment of the contours of the injury field today and to raise questions about our future direction. Material and Methods. We classified the selfreported activities of injury centers, assessed trends in injuryrelated publications in peer review journals, and compared data on current funding levels. Results. The 47 identified centers are more likely to focus on unintentional injuries and on prevention than on intentional injuries, biomechanics, acute care or rehabilitation. Injury-related publications have doubled over the past decade, yet remained dwarfed by those on other diseases. Funding for injury prevention remains incommensurate with the burden of injury. Within the injury field itself, publications and funding are not commensurate with the burden imposed by particular injuries. Conclusion. Our responsibilities as injury prevention professionals will increase not only because of the projected increase in the global burden of injury but also because of our expanded conceptualization of what the scope of injury prevention should be. The lack of clarity we project about the substantive areas of our expertise and the incommensurate funding for our efforts relative to their toll on global health represent challenges to our field's coherence and ultimate effectiveness.

Key words: injury prevention; burden; professionalism; strategic thinking

Segui-Gómez M, Miller M.

Prevención y control de lesiones por causas externas: reflexiones sobre la situación actual y futura. Salud Publica Mex 2008;50 supl 1:S101-S111.

#### Resumen

**Objetivo.** Valorar el estado actual del área de la prevención de lesiones y plantear el futuro de la misma. Material y métodos. Clasificamos las actividades llevadas a cabo por diferentes centros de prevención de lesiones; recabamos información sobre la tendencia en las publicaciones en revistas científicas, y comparamos los datos sobre financiación. Resultados. Evaluamos las actividades de 47 instituciones. En general, los centros realizan actividades relacionadas con las lesiones no intencionadas y en la prevención en detrimento de las lesiones intencionales, la biomecánica, asistencia sanitaria o la rehabilitación. Las publicaciones relacionadas con el área de las lesiones se han duplicado en la pasada década, aunque siguen muy por debajo de las publicaciones de otras enfermedades. La financiación destinada a la prevención de lesiones sigue siendo desproporcionada con respecto a la carga de enfermedad. Dentro del propio ámbito de la prevención de lesiones, tanto la financiación como las publicaciones no se adecuan a la carga impuesta por diferentes tipos de lesiones. **Conclusión**. Nuestra responsabilidad aumenta en tanto que aumenta la carga de las lesiones sobre la población mundial y al mismo tiempo se amplía nuestra visión sobre lo que constituye una lesión. En vista de las discrepancias sobre la percepción, necesidades y escasez de financiación, hemos de estudiar con detenimiento las estrategias de futuro.

Palabras clave: prevención lesiones; accidentes; carga; profesión; estrategia

- (I) European Center for Injury Prevention at Universidad de Navarra, Spain.
- (2) Harvard Injury Control Center, USA.

Received on: November 20, 2007 • Accepted on: December 6, 2007

Address reprint requests to: Maria Segui-Gomez. C/ Irunlarrea 1, 31008 Pamplona, Navarra, Spain E-mail: msegui@unav.es

Artículo de revisión Segui-Gómez M, Miller M

Injury prevention as a field of academic inquiry and **⊥**scientific knowledge is over sixty years old¹ and still a child. The disciplinary boundaries, substantive foci, and philosophical mission that define our field today differ in identifiable ways from those of even a decade ago and suggest, albeit contingently, what the field may look like tens years hence. In the following pages we present measures of the magnitude and scope of the injury field, describe how our identity as a field has changed in recent decades, summarize the mission statements and active projects of organizations that self-identify as injury prevention and control centers, report summary statistics for scholarly publications on injury over the past decade, and examine available estimates of current funding of injury relative to other major causes of mortality and morbidity as well as the distribution of funding within the field itself. We are glad for the opportunity to reflect on the contours of the injury field today and to raise questions about the challenges that will shape our future.

#### The Facts

## I) Magnitude of the Injury Burden

Sixty years ago the data available to measure rates of injury mortality and morbidity were far less sophisticated and reliable than they are today. Yet even crude comparisons of injuries today and those of half a century ago point to areas of obvious success and failure. In the developed world we have witnessed a dramatic fall in mortality due to unintentional injury, although recent reports in the US suggest that this fall may have been temporary.<sup>2</sup> We have seen little improvement in the incidence of intentional injury (suicide and homicide), which today comprise a large proportion of all injury deaths worldwide (see below).<sup>3</sup> In the developing world, success in reducing the toll of injury has lagged far behind those observed in more affluent societies.<sup>4</sup>

Even our greatest successes in the developed world, such as reducing motor vehicle fatality rates (a reduction which warranted the label of being one of the 10 most important public health successes in the US during the 20th century),<sup>5</sup> are tempered by the recognition that in 2007 injuries continue to be a leading cause of death, disability and suffering.<sup>6</sup>

In their latest estimates, the World Health Organization reports approximately five million deaths worldwide in Group III conditions: road traffic "accidents", self-inflicted injuries, violence and war, falls and "other". As figure 1 illustrates, fatalities in Group III are about one-fourth of the deaths attributed to infectious diseases (group I) and about one-sixth of the deaths

attributed to chronic conditions (group II). Grouped together, injuries tend to rank as the fourth to sixth as cause of death in many developed and developing countries. Table I summarizes how specific injury mechanisms rank as leading causes of death compared to rankings that attempt to capture the impact of non-fatal injuries as measured in DALYS.

Despite the preventive efforts developed to date, predictions for 2030 are for large increases in the numbers of fatal and non-fatal injuries, rising to some seven million deaths per year. Specific mechanisms of injury, including self-inflicted injury and road traffic collisions, are predicted to rise in the ranks as leading causes of death and disability. By 2030, for example, road traffic victims are expected to become the 4<sup>th</sup> leading cause of DALYs lost. It is sobering to view the data in figure 1, where even the most researched, intervened-upon and successfully prevented fatal injury –motor vehicle-related fatalities– is predicted to rise.

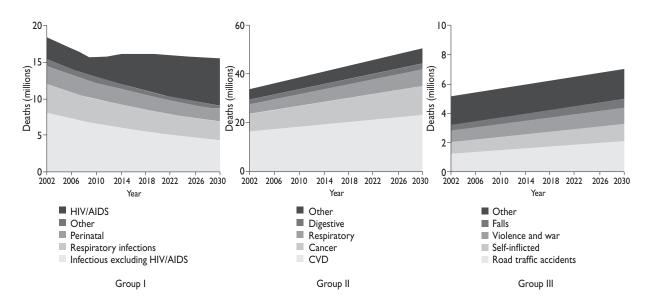
A 2003 WHO report identified road traffic crashes (along with cardiovascular disease and tobacco) as one of three "neglected diseases" in the world because (they argued): we know the magnitude of the burden, we know the causes, and we know of the appropriate policies to address them. Yet, injuries remain ignored in many forums, including those that grease the wheels of funding mechanisms by both governmental and nongovernmental sources. A number of examples illustrate this point:

- A recent report on neglected diseases, defined as those diseases seen as primarily affecting people living in poverty in developing countries, and in particular in rural areas, did not mention motor vehicle injuries, suicide or homicide (or any other injury for that matter).
- A 2007 book for health care providers in less developed environments entitled *The child health care* course contains no chapter to injury prevention.<sup>9</sup>
- In several countries in which injury is a leading cause of death and disability, stated health targets frequently do not include injuries in their top 10 priorities.<sup>10</sup>

# II) Identity as a Field

#### i) How we see ourselves

The most commonly cited definition of "injury" is physical damage resulting from energy transfer in excess of cellular tolerance. <sup>11</sup> Traditionally, physical damage from energy transfer was considered an injury regardless of the mechanism by which it was immediately caused and



Adapted from Miniño AM, Heron MP, Murphy SL, Kochanek KD, Centers for Disease Control and Prevention. National Center for Health Statistics. National Vital Statistics System. Deaths: Final data for 2004. Natl Vital Stat Rep 2007;55(19):1-119. [Accessed on December 13, 2007]. Available online at: http://www.cdc.gov/nchs/data/nvsr/nvsr55/nvsr55\_19.pdf.

FIGURE 1.WORLDWIDE DEATHS (MILLIONS) BY DISEASE OR INJURY MECHANISM 2002 AND PREDICTIONS UP TO 2030

Table I

World wide ranking in 2002 and 2030 and changes for 15 leading causes of death or DALYs lost

Ranking in Deaths and change			Ranking in DALYs and change		
	2002	2030	-	2002	2030
Ischemic heart disease	1	I =	Perinatal conditions	1	5 ↓
Cerebrovascular disease	2	2 =	Lower respiratory infections	2	8 ↓
Lower respiratory infections	3	5 ↓	HIV/AIDS	3	I ↑
HIV/AIDS	4	3 ↑	Unipolar depression	4	2 ↑
COPD	5	4 ↑	Diarrhoeal diseases	5	12 ↓
Perinatal conditions	6	9 ↓	Ischemic heart disease	6	3 ↑
Diarrhoeal diseases	7	16↓	Cerebrovascular disease	7	6 ↑
Tuberculosis	8	23 ↓	Road traffic accidents	8	4 ↑
Trachea, bronchus, lung cancer	9	6 ↑	Malaria	9	15 ↓
Road traffic accidents	10	8 ↑	Tuberculosis	10	25 ↓
Diabetes mellitus	11	7 ↑	COPD	П	7 ↑
Malaria	12	22 ↓	Congenital anomalies	12	20 ↓
Hypertensive heart disease	13	II↑	Adult hearing losses	13	9 ↑
Self-inflicted injuries	14	12 ↑	Cataracts	14	10 ↑
Stomach cancer	15	10 ↑	Violence	15	13 ↑
Nephritis and nephrosis	17	13 ↑	Self-inflicted injuries	17	14 ↑
·		•	•		·

Adapted from Miniño AM, Heron MP, Murphy SL, Kochanek KD, Centers for Disease Control and Prevention. National Center for Health Statistics. National Vital Statistics System. Deaths: Final data for 2004. Natl Vital Stat Rep 2007;55(19):1-119. [Accessed on December 13, 2007]. Available online at: http://www.cdc.gov/nchs/data/nvsr/nvsr55/nvsr55\_19.pdf

ARTÍCULO DE REVISIÓN Segui-Gómez M, Miller M

irrespective of the role of intent. Yet we have embraced physical transfer of energy as a defining criterion only so far: war- or terrorism-related injuries, counted as an injury outcome by the WHO, is seldom the focus of our best science or evaluations; outcomes of frequent but lower energy transfers (e.g. those common in occupational settings) get little play at our conferences.

We have greatly expanded the scope of our field over the past decade or so by including injuries with an intentional component (e.g., suicide and homicide). The prospect of this expansion was accompanied by internecine tension within the field as well as healthy debate about who we are and who we want to become (see, for example, the debates about whether the journal *Injury* Prevention should include articles on violence-related injuries). 12-14 The erosion of the intent-based partition between injury prevention and other disciplines, chiefly those of mental health and criminal justice, stemmed from our recognition that etiologic factors identified in epidemiologic studies of unintentional injury (e.g., alcohol consumption) are cross-cutting risk factors for intentional injury. For example, increasing the minimum legal drinking age was motivated by a desire to reduce motor vehicle crashes but it also had the benefit of reducing suicide rates among 18-23 year olds. 15

In affirming that it is not the fugitive attribute of intention that defines our field, we have expanded not only our opportunities but also our responsibilities since we are now obliged to grapple with issues such as the psychological harm, maldevelopment or deprivation related to the intentional use of physical force or power. Over the next several years we will have to contend not only with other definitional issues, such as whether to include under the injury umbrella outcomes like adverse events from medical interventions, but also with how to expand our own methodological expertise beyond the types of epidemiologic studies that have thus far largely defined our work.

#### ii) What we claim we do

A search of injury prevention and/or control (research) centers provides one account of who we claim to be and what we claim to do. In this section we present data derived from searching the websites of umbrella organizations such as ISVIP (International Society for Violence and Injury Prevention), SAVIR (Society for Advancement of Violence and Injury Research), and EuroSafe. We identified the member organizations and visited their websites, which led to identifying a few more organizations. In total, we identified 47 institutions related to each other in this way and for which we found information on their websites (either in English or

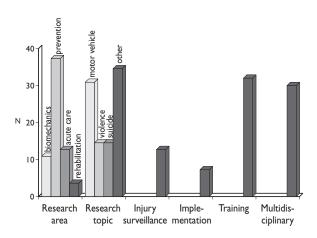
Spanish), although we do not assume that we identified all relevant associations (appendix A).

Our goal was to review their mission statements and their listing of active projects. The criteria we chose to use in our assessment are partly derived from the categories of actions put forward by the USA Committee on Trauma Research (precursor to the current USA CDC National Center for Injury Research). 11 These include: a) conduct and support research in biomechanics, injury epidemiology and prevention, acute care and rehabilitation; b) establish injury surveillance systems and support prevention activities (i.e., implementation); and c) promote professional education and training. (We omit from this list both the establishment of clearinghouses and leading agencies and the establishment of injury research centers themselves). In addition, we assessed whether their research activities focused on motor vehicle, homicide, suicide or others and whether the centers reported a multidisciplinary composition.

The assessment of the areas of work was particularly challenging because reporting on the websites is neither comparable between sites nor comprehensive or exhaustive. There is variation across all possible dimensions. For example, some centers claim to have local and others international interests, some focus on children, others on rural injuries, and others on occupational issues. These limitations notwithstanding, figure 2 shows that practically all the reviewed centers reported training activities and a majority reported a multidisciplinary approach to injury prevention and research efforts. Within research efforts, more centers focus on prevention than on biomechanics or rehabilitation; most claim at least one ongoing research project on motor vehicle safety or other unintentional injuries.

# iii) How we are seen (or not seen) by others

The terms used by the WHO to describe some injuries (e.g, traffic "accidents") reflect a shortcoming in our efforts to convince others that injuries are patterned and amenable to measurement - and therefore, no more an accident than the occurrence of cancer or infectious disease. Just how indistinct or, at best, fractured our field is in the eyes of the WHO is reflected by the difficulty we personally had identifying those WHO collaborating centers involved in injury prevention activities. In order to identify how many of the nearly 900 WHO collaborating centers worldwide have injury prevention as a focus, we needed to individually search in their global database<sup>17</sup> for "injury", "safety", "violence", "home and leisure", and "accident" to come up with what we identified as the 40 centers with expertise in our area (depending upon whether we want to include



Note: All centers were assessed by two independent reviewers. Centers were counted as conducting activities in any given dimension if they reported at least one example of such activity. "Violence" counts exclude "suicide". "Other" includes all other unintentional injuries or occupational injuries. Scope, primary areas and populations of interest (data not presented in graph) and multidisciplinary approach (presented in graph) were extracted from mission statements.

FIGURE 2. SELF-REPORTED ACTIVITIES IN SELECTED INJURY CENTERS AROUND THE WORLD OVER A FIVE YEARS PERIOD, APPROXIMATELY 2002-2007. (N=47)

nuclear-related injuries or adverse events in the count, otherwise 32) (appendix B) (Interestingly, 32 of these centers had not been identified in the search presented in the previous paragraph, maybe another sign of the fragmentation in the field.)

We do not fault the WHO for failing to discern cohesion where no obvious cohesion exists. Rather, the difficulty identifying centers of injury research and practice reflects the fragmentary nature of the injury field itself. This fragmentation may also help explain, in part, why injuries are not as conspicuously apparent to the public, public health journals and funding institutions as would be merited by the toll of injury measured in any of a number of ways. How, after all, can we expect "outsiders" to intuitively see the common thread of energy releases as the underlying etiological mechanism uniting the different areas of injury prevention, when we ourselves have a less than integrated sense of who we are?

In another attempt to evaluate how others see us, we reviewed publications from 1997 to 2006 in the three journals with the highest impact factor in the area of Public Health and Medicine (New England Journal of Medicine, Journal of American Medical Association and Lancet). Our search in Pub Med contained the terms

motor vehicle injuries, poisoning, falls, suicide and homicide. The distribution by injury mechanism of the 545 identified publications (7% of all publications in these journals) is seen in figure 3. We wonder whether the readers of these widely distributed journals realize these publications all relate to injury and whether the authors themselves would identify their focus as "injury prevention".

It seems to us that an important and open question is whether the common thread of "energy release" or "(possible) psychological harm" is strong enough to hold us together in the years to come and, by extension, whether the mission of reducing the burden of injury and violence is better served by striving for greater intellectual and political cohesion among those studying injury today or by redirecting our energies to promote members of other established fields to take a greater interest in injury outcomes. These two strategies are not generically antagonistic and indeed we believe that these two goals can be pursued simultaneously. On the other hand, how we should distribute our efforts in service of each of these aims is unclear and, to our minds, a question that needs to be more openly discussed.

#### III) Production

#### i) Publications

Our communications during the 9<sup>th</sup> World Conference on Injury Prevention should serve as a snapshot of our current activities. We counted the 1 200 English or Spanish-accepted abstracts according to the self-reported categories chosen by the submitting authors. Research-related submissions lead the pack with 27% involving transport safety, 20% violence (onto others), 15% other unintentional injuries, 5% acute care and rehabilitation, and 3% self-inflicted violence (another 7% works were about occupational injuries, but these could belong to several of the above presented categories). An additional 10% of the communications relate to methodological advances and development of injury surveillance systems, 7% to capacity building, and 6% to policy issues (Martha Hijar, personal communication).

Peer-reviewed publications are another way to document our work. Thus, we conducted another Pub Med search using the terms cancer, cardiovascular disease, respiratory illness or disease, infectious disease (including AIDS), and injury. Since we did not restrict the search to papers written in English, our counts include publications in other languages with an abstract in English. In addition, we narrowed the search by adding the term "prevention" to all categories. As seen in figure 4, the number of injury and injury prevention

Artículo de revisión Segui-Gómez M, Miller M

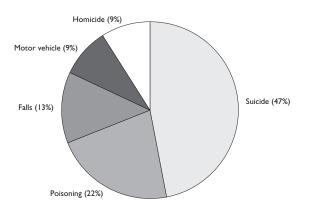


FIGURE 3. PUBLICATIONS WITH INJURY-RELATED TERMS IN ABSTRACT OR TITLE IN THREE JOURNALS (New England Journal of Medicine, Journal of the American Medical Association and Lancet) by mechanism of injury as indicated in key words or terms contained in title, abstract or keywords. 1997-2006 (N=525)

publications in PubMed has almost doubled since 1997 (rising from 427 to 872). Over this same time period, publications in cardiovascular disease and cancer more than quadrupled. In absolute terms, publications about injury prevention are dwarfed by those focusing on car-

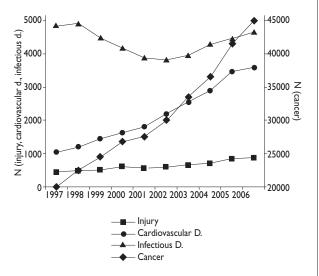


FIGURE 4. PUBLICATIONS RELATED TO PREVENTION IN ANY JOURNAL LISTED IN PUBMED BY DISEASE AS IDENTIFIED BY KEYWORDS OR TERMS CONTAINED IN TITLE, ABSTRACT OR KEYWORDS. 1997-2006

diovascular disease, cancer, and especially those about infectious diseases.

# ii) Training

Another measure of our productivity and viability as a field is how well we have attracted students into the injury profession. Graduate-level courses in injury prevention<sup>18</sup> are offered at many universities around the world and even undergraduates are now exposed to the science of injury prevention. 19 There are, however, no doctoral or master programs in injury prevention per se. Other potentially useful metrics, such as the number of students who concentrate their graduate level theses in injury related topics, were not readily available. Membership in professional organizations is another proxy of commitment to a field which, if accurate, may be a harbinger of lean times to come. For example, the membership of the Injury Control and Emergency Health Section of the American Public Health Association has slightly decreased over the past years (Susan Scavo Gallagher, personal communication).

#### IV. Resources

Our identity and productivity is shaped by the resources (both human and economic) we secure to conduct our work. The disproportion between the health burden of conditions and money devoted to investigate them was first highlighted in the early 1980s in a publication focusing on the USA.<sup>20</sup> Almost 30 years later, the data indicate that we are still far from securing funding proportionate to the toll of injury.<sup>21</sup> Our own search suggests that the discrepancy applies to the toll of injury relative to that of other major causes of mortality and morbidity (e.g., cardiovascular disease, cancer or infectious diseases) and to the toll of different injury mechanisms within injury itself. It seems to us that we undermine our claim for the former to the extent that we do not take seriously the imbalances in the latter.

Although data on funding are hard to find, table II illustrates our best effort to characterize research budgets. In the US, injury research gets less than 5% of the joint budgets of the USA National Health Institute (NIH)<sup>22</sup> and Centers for Disease Control and Prevention (CDC),<sup>23</sup> an amount approximately 15 times smaller than the condition with the largest budget: infectious disease. This is an optimistic reading of our situation, since the NIH injury-related funding includes funding for adverse effects/medical errors, a topic that sits on the edge of what "belongs" to our scope of interest.

The figures for Europe are even more elusive. Shown in table II are the amounts devoted to research and

Table II

FUNDING BUDGETS BY USA NATIONAL INSTITUTE OF HEALTH (NIH) AND CENTERS FOR DISEASE CONTROL AND PREVENTION (CDC) AND EUROPEAN DIRECTORATE GENERAL FOR HEALTH AND CONSUMERS AFFAIRS (DG SANCO)

	USA	EU(∈)	
Category	NIH	CDC	DG SANCO‡
	FY2	2003-2006	
Cardiovascular disease	4,834,000,000	44,237,000	988,663
Cancer	8,582,000,000	306,197,000	10,924,807
Respiratory illness	1,430,000,000		637,429
Infectious disease (includes HIV/AIDS)	14,088,000,000	2,658,289,000	31,129,960
Injury	969,000,000	141,122,000	11,895,030
By mechanism:			N/A
Motor vehicle	355,000,000	34,821,000	
Violence (excludes suicide, homicide)	200,000,000	100,987,000	
Suicide	32,000,000	2,505,000	
Adverse events§	included in Motor vehicle		
	and other accidents	2,809,000	
Homicide	11,000,000		
Trauma to head/spine, inc TBI	318,000,000		
Other	53,000,000		

<sup>\*</sup> Other government-based injury research funding institutions in the US are the Department of Transportation National Highway Traffic Safety Administration and the Centers for Disease and Control National Institute for Occupational Safety and Health. In FY 2005, NHTSA devoted to traffic safety research 300 million while NIOSH spent 2.6 million dollars in trauma and long term outcomes research [accessed on December 13, 2007]. Available online at: http://www.nhtsa.dot.gov/nhtsa/whatis/bb/2007/pages/BehavSafety.htm and http://www.cdc.gov/niosh/oep/pdfs/Annual-Report-2005.pdf, respectively)

Sources: Committee on Injury Prevention and Control. Division of Health Promotion and Disease Prevention. Institute of Medicine. Reducing the Burden of Injury: Advancing Prevention and Treatment. Bonnie RJ, Fulco CE, Liverman CT, eds. Washington DC: National Academy Press, 1999

National Institute of Health. Estimates of Funding for Various Diseases, Conditions, Research Areas. Available online at: http://www.nih.gov/news/fundingresearchareas.htm

Centers for Disease Control and Prevention. Budget figures. Available at: http://www.cdc.gov/search.do?q=budget+president&btnG.x=0&btnG.y=0&sort=date%3AD%3AL%3Ad1&ud=1&oe=utf8&ie=utf8

implementation programs by condition by the agency responsible for Public Health in the European Union.<sup>24</sup> There is injury-related research in other agencies (for example, funding for motor vehicle safety from the agency responsible for Transport). However, determining how much money actually goes into this type of research is very difficult from the publicly available files.

Within the injury field itself, the distribution of funding is also not proportionate to the burden imposed by particular injury subgroups. Consider the case for funding directed towards suicide as an injury compared to that for all other funding for intentional injury (table II, bottom part). As these data indicate, funding for suicide constituted approximately 2% of all dollars spent on intentional injuries by the CDC in 2006. Moreover, injury

related, population-based research on suicide is not to an appreciable extent being supported by other agencies that conduct suicide research as these agencies have been largely governed by a research agenda in thrall to a medicalized model of suicide etiology, prevention and treatment. Indeed, one of the impediments to attracting better funding for population based approaches to preventing suicide is the failure to see injury prevention approaches, such as lethal means restriction, as critically important to suicide prevention strategies.

## Limitations

This paper is meant to stimulate discussions among and between junior and senior colleagues in regards to the

<sup>&</sup>lt;sup>‡</sup> EU funding assumes a percent contribution from research institutions. Thus, the figures shown approximately amount to 60% of all the money invested in these areas

<sup>§</sup> NIH funds for motor vehicle and adverse events plus other "accidents" total 355

Artículo de revisión Segui-Gómez M, Miller M

immediate future of our field. We have tried to inform this discussion by providing data we found relevant. Our figures are limited by a number of factors, such as their availability in either English or Spanish, the instruments used in our search (computerized records such as PubMed counts, websites), the difficulties associated with finding funding information, and the different standards used by researchers and research centers in reporting on their activities. Despite our hope and efforts to portray a global picture of our field, we found little data on activities in areas such as Africa, Asia, and Central and South America. We acknowledge that some of chosen criteria are arbitrary, but we have aimed to being explicit about them. If data that counter some of our interpretations are uncovered we would be delighted to hear about it.

#### **Conclusions**

The burden of injury is growing and there is much to do. In the course of writing this paper we have identified many dedicated individuals and organizations that are well situated to do this work. Indeed, at least 79 institutions around the world see themselves as committed to injury-related research and we note with special appreciation that 1 500 professionals will be attending the 9th World Conference.

Having taken stock of our field, we believe that there are reasons to be optimistic about our potential if we take seriously our obligation to think closely about our responsibilities across the three dimensions we have considered herein: the scope of our substantive charge, the priorities we accord types of injuries within our scope, and the strategies we pursue to broaden and deepen the methodological expertise among members of our field even as we strive to collaborate with experts in related areas of scientific inquiry.

As professionals, we in the injury field possess a number of strengths that should steady our resolve to confront the challenges outlined in our paper: a) we know well how to characterize injury and injury severity thanks to the development on injury coding systems; b) we believe in a conceptual model that separates injuries from the (possibly injurious) event to which they are temporally linked and to the exposure that led to that event; c) philosophically we favor structural and environmental changes that apply to all population as opposed to an individualistic-oriented approach to prevention; d) many of us have been trained in identifying the epidemiological and biostatistical tools that best fit the nature and distribution of our data; and e) we have historically developed alliances and working

relationships with professionals of other disciplines as we understand injuries to be a complex phenomenon.

Yet, to secure our success we need to learn from the strategies pursued by other fields that will enable the injury field to most effectively meet the particular challenges herewith outlined. One skill we need to develop is how to become more persuasive advocates of the preventability of injuries and violence and to link the idea of preventability to research needs in terms that resonate with the missions of potential funders -governmental and otherwise. Even as importantly, we need to produce the research that demonstrates preventability to discus how best to integrate more intervention research specialists amongst us, and to secure greater funding and status for evaluative research. We need to reevaluate the role of behavioral sciences in injury prevention, and we need to develop injury and violence-specific curricula as well as to foster the use of injury and violence related examples into the courses in other disciplines, especially those that are focused on methodological innovation.

Our goal in writing this article was not to reprise the many excellent papers that have documented the structural, political, economic and intellectual developments that have led to the establishment of injury prevention as a recognized field of scientific inquiry. <sup>1,21</sup> Neither did we set out to pay well-deserved homage to the individuals and organizations largely responsible for the success of injury prevention. Rather, we hoped to hold a mirror up to the injury field itself, to look at the image we project to the world at large and to attempt to discern, if only dimly, what we need to attend to right now to look our best in the years to come.

#### **Acknowledgments**

We appreciate Martha's Hijar willingness to have this piece published in this monographic number of *Revista de Salud Pública de México* and the permission from the editorial to have a Spanish translation freely downloadable from the following website (www.unav.es/ecip). We thank Susan Scavo Gallagher for her comments to a previous version of this manuscript. We also want to thank Montserrat Ruiz-Perez who assisted with the editing of the manuscript both in English and Spanish. We would also like to thank James Mercy for his help pointing us to data sources for injury funding. Last, we are in debt with Eduardo del Pozo de Dios who assisted us with some of the queries needed to complete this paper. Partial funding for the development of this manuscript comes from Mutua Montañesa (MSG).

#### References

- I. Waller JA. Public health then and now reflections on a half century of injury control. Am J Public Health 1994;84(4):664-670.
- 2. Increases in age-group-specific injury mortality, US 1999-2004. MMWR 2007;56:1281-1284
- 3. Miniño AM, Heron MP, Murphy SL, Kochanek KD, Centers for Disease Control and Prevention. National Center for Health Statistics. National Vital Statistics System. Deaths: Final data for 2004. Natl Vital Stat Rep 2007;55(19):1-119. [Accessed on December 13, 2007]. Available online at: http://www.cdc.gov/nchs/data/nvsr/nvsr55/nvsr55\_19.pdf.
- 4. Mathers CD, Loncar D. Projections of global mortality and burden of disease from 2002 to 2030. PLOS Med 2006;3:2011-2029.
- 5. Centers for Disease Control and Prevention. Ten great public health achievements. MMWR 1999;48(12):241-243. [Accessed on Jan 30, 2007]. Available online at: http://www.cdc.gov/mmwr/preview/mmwrhtml/00056796.htm.
- 6. World Health Organization. World Health Statistics 2007. France: World Health Organization, 2007. [Accessed on Nov I, 2007]. Available online at: http://www.who.int/whosis/whostat2007/en/index.html.
- 7. World Health Organization. The World Health Report 2003: Shaping the Future. Geneva: World Health Organization, 2003. [Accessed on Jan 30, 2007]. Available online at: http://www.who.int/whr/2003/en/.
- 8. Hunt P, Bueno de Mesquita K, Oldring L. Neglected diseases: A human rights analysis. Social, economic and behavioral research. Special Topics N° 6.Geneva:World Health Organization, 2007. [Accessed on Nov I, 2007]. Available online as PDF file [64p.] at: http://www.who.int/tdr/publications/publications/pdf/seb\_topic6.pdf.
- Woods D. Child Health Care: A learning programme for professionals.
   Version I.O.I Updated 23 August 2007 Awerbuck D, ed. Eduhealthcare, 2007.
- 10. Minister of Health, New Zealand Government. Moving towards healthier futures 2007/08. Wellington, 2007. [Accessed on Nov 1, 2007]. Available online as PDF file [48p.] at: http://www.moh.govt.nz/moh.nsf/pagesmh/6635/\$File/health-targets-aug07.pdf.
- 11. National Committee for Injury Prevention and Control. Injury Prevention: meeting the challenge. Am J Prev Med 1989;5(3, supp 1):297.

- 12. Rivara FP. Looking to the future. Inj Prev 1998;4(3):168-169.
- 13. Pless IB. Violence in the journal. Inj Prev 1999;5(1):1-2.
- 14. Fisher L.Traditional public health injury control does not apply to violence. Inj Prev 1999;5(1):13-14.
- 15. Birckmayer J, Hemenway D. Minimum age drinking laws and youth suicide, 1970-1990. Am | Public Health 1999;89(9):1365-1368.
- I6. World Health Organization. WHO report on violence and health. Geneva: World Health Organization, 2002. [Accessed on Jan 30, 2007]. Available online as PDF file at: http://www.who.int/violence\_injury\_prevention/violence/world\_report/en/full\_en.pdf.
- 17. World Health Organization. WHO Collaborating Centers Database. Available at http://www.who.int/collaboratingcentres/database/en/
- 18. Association of Schools of Public Health, Centers for Disease Control and Prevention. Summary of Research, Teaching, Training, Practice: Injury Prevention and Control. Injury Prevention and Control in Accredited Schools of Public Health: 2002-2003. Association of Schools of Public Health, 2004.
- 19.Villaveces A, Kammeyer JA, Bencevic H. Injury prevention education in medical schools: An international survey of medical students. Inj Prev 2005;11(6):343-347.
- 20. Hartunian N, Smart C, Thompson M. The incidence and economic costs of major health impairments. Lexington, MA: Lexington Books, 1981.
- 21. Committee on Injury Prevention and Control. Division of Health Promotion and Disease Prevention. Institute of Medicine. Reducing the Burden of Injury: Advancing Prevention and Treatment. Bonnie RJ, Fulco CE, Liverman CT, eds. Washington DC: National Academy Press, 1999.
- 22. National Institute of Health. Estimates of Funding for Various Diseases, Conditions, Research Areas. [Accessed on Oct 30, 2007]. Available online at: http://www.nih.gov/news/fundingresearchareas.htm.
- 23. Centers for Disease Control and Prevention. Budget figures. [Accessed on Oct 30, 2007]. Available at: http://www.cdc.gov/search.do?q=budget+president&btnG.x=0&btnG.y=0&sort=date%3AD%3AL%3Adl&ud=1&oe=utf8&ie=utf8.
- 24. European Commission. DG Health and Consumer Protection. List of Projects funded for years 2003-2006. [Accessed on Oct 30, 2007]. Available at: http://ec.europa.eu/health/ph\_projects/actionI\_en.print.htm.

Segui-Gómez M, Miller M

# $\label{eq:Appendix A} \textbf{(Research) Injury control or prevention centers around the world}$

Name of Institution

Website (accessed last October 2007)

Accident Research Centre, Monash University	www.monash.edu.au/muarc	
Alberta Center for Injury Control and Research	www.acicr.ualberta.ca	
Austrian Board for Safety and Prevention	www.kfv.at/index.php?id=496	
Center for Injury Prevention and Control, The George Washington University Medical Center	www.gwemed.edu/reagan/initiatives/cip.html	
Center for Injury Research and Control, University of Pittsburgh	www.circl.pitt.edu	
Center for Injury Research and Policy, Johns Hopkins Bloomberg School of Public Health	www.jhsph.edu/InjuryCenter/index.html	
Center for Injury Research and Policy, Columbus Children's Research Institute	www.ccri.net/ccri/centers/injuryResearch	
Center for the Advanced Study of Public Safety and Injury Prevention	www.albany.edu/sph/injury/injury_3.html	
Center for the Study and Prevention of Violence	www.colorado.edu/cspv	
Center for Violence Prevention and Control	www1.umn.edu/cvpc	
Centro de Investigaciones de Salud y Violencia, Facultad de Salud, Universidad de Valle.	www.cisalva.univalle.edu.co	
Children's Safety Network: Economics and Data Analysis Resource Center	www.childrenssafetynetwork.org/about/default.asp	
Colorado Injury Control Research Center, Colorado State University	psy.psych.colostate.edu/CICRC	
Division of social medicine - Karolinska Institutet	www.phs.ki.se/socmed	
Emory Center for Injury Control, Emory University School of Medicine	www.em.emory.edu/research_public.html	
European Center for Injury Prevention	www.unav.es/ecip	
Firearm & Injury Center at Penn, University of Pennsylvania Health System	www.uphs.upenn.edu/ficap	
Harborview Injury Prevention and Research Center	depts.washington.edu/hiprc	
Harvard Injury Control Research Center & Harvard Youth Violence Prevention Center	www.hsph.harvard.edu/hicrc	
Industrial Accident Prevention Association	www.iapa.ca	
Injury Prevention Center at RI Hospital, University Emergency Medicine Foundation	www.lifespan.org/hch/services/ipc	
Injury Prevention Network of Aotearoa New Zealand	www.ipn.org.nz	
Injury Prevention Research Center, University of Iowa	www.public-health.uiowa.edu/iprc	
Injury Prevention Research Center, University of North Carolina	www.iprc.unc.edu	
Injury Prevention Research Unit	www.otago.ac.nz/ipru	
Injury Research and Prevention Unit	www.injuryresearch.bc.ca	
Injury Research Center at the Medical College of Wisconsin	www.mcw.edu/display/router.asp?docid=1442	
Injury Risk Management Research Centre	www.irmrc.unsw.edu.au	
Institut de recherche Robert-Sauvé	www.irsst.qc.ca	
Intermountain Injury Control Research Center	www.intermountaininjury.org	
Kentucky Injury Prevention and Research Center	www.kiprc.uky.edu	
Motor Vehicle Hazard Archives Project, Public Health Advocacy Institute		
Northeastern University School of Law	www.autohazardinfo.org	
Pacific Institute for Research and Investigation	www.pire.org/index.asp	
Paraffin Safety Association	www.paraffinsafety.org	
Research Centre for Injury Studies	www.nisu.flinders.edu.au	
San Francisco Injury Center University of California, San Francisco	www.surgery.ucsf.edu/sfic	
Southern California Injury Prevention Research Center	www.ph.ucla.edu/sciprc	
The Occupational Safety and Health Council	www.oshc.org.hk/eng/about_us/prospect.asp	
The Royal Society for the Prevention of Accidents	www.rospa.com	
Transportation Research and Injury Prevention Programme, Indian Institute of Technology, Delhi	www.iitd.ernet.in/tripp	
Transportation Research Institute at The University of Michigan	www.umtri.umich.edu/news.php	
UAB Injury Control Research Center	www.uab.edu/icrc	
University of Michigan Injury Research Center	www.med.umich.edu/em/injuryresearch/InjuryResearch.htm	
University of North Carolina Highway Safety Research Center	www.hsrc.unc.edu/index.cfm	
West Virginia University Injury Control Research Center	www.hsc.wvu.edu/icrc	
Western Center for Agricultural Health and Safety	Agcenter.ucdavis.edu	

 ${\bf Appendix~B}\\ {\bf WHO~collaborating~centers~that~deal~with~injuries~by~keyword~under~which~they~are~listed}$ 

Keyword	Name of Institution	Website (as listed by WHO)
Accident	All-Russian Center of Emergency & Radiation Medicine	www.arcerm.spb.ru
	Institut National de Recherche et de Sécurité pour la Prévention des Accidents	
	du Travail et des Maladies Professionnelles	www.inrs.fr
	Institut National de Recherche sur les Transports et leur Sécurité	www.cc-oms.inrets.fr
	Institute of Radioprotection & Dosimetry, Brazilian Nuclear Energy Commission	
	Research Centre of Radiation Medicine & Burns, Ministry of Health	
Home and leisure	Consumer Safety Institute	www.veiligheid.nl
Injury	*Center for Injury Control, Rollins School of Public Health, Emory University	www.sph.emory.edu/CIC
	Centre de Santé publique Sécurité dans les Milieux de Vie	www.inspq.qc.ca/ccOMS/SecuriteTraum
	*Centre for Neurotrauma Prevention, Critical Care & Rehabilitation, Karolinska Hospital	
	& Institute	
	Department of Epidemiology, National Institute of Mental Health and Neuro-Sciences	
	Department of Neurotrauma Care Division of Neurotraumatology-Neurosurgery,	
	Bufalini Hospital	
	*Industrial Accident Prevention Association	www.iapa.ca
	Injury Control Centre, Makerere University Medical School	www.iccu.or.ug
	Institute for Social and Health Sciences, University of South Africa	**************************************
	London School of Hygiene and Tropical Medicine	
	National Center for Injury Prevention & Control, Centers for Disease Control	1
	& Prevention (CDC)	www.cdc.gov/ncipc
	*Southern California Injury Prevention Research Center, UCLA School of Public Health Trauma and Critical Care Centre, Khon Kaen Regional Hospital	www.ph.ucla.edu/sciprc
C ( .		
Safety	Canadian Centre for Occupational Health & Safety	www.ccohs.ca
	Department of Occupational Medicine, Istituto Superiore per la Prevenzione e la Sicurezza	
	del Lavoro	
	Department of Occupational Safety and Health, Clinica del Lavoro "Luigi Devoto"	www.who.int/whocc/www.cdldevoto.it
	*Division of Social Medicine, Department of Public Health Sciences, Karolinska Institute Federal Institute of Occupational Safety & Health, Bundesanstalt für Arbeitsschutz	www.phs.ki.se/csp/index_en.htm
	und Arbeitsmedizin	www.baua.de/
	Fundação Jorge Duprat Figueiredo de Seguranca e Medicina do Trabalho, Ministry	
	of Labour & Social Welfare	www.fundacentro.gov.br
	Health & Safety Laboratory	www.hsl.gov.uk
	International Centre for Research Promotion and Informatics, National Institute	******.1131.gO*.uk
	of Occupational Safety and Health	www.injosh.go.in
		www.jniosh.go.jp
	Joint Commission on Accreditation of Health Care Organizations	www.jcaho.org
	National Centre for Quality Assessment in Health Care	www.cmj.org.pl
	National Institute for Occupational Safety & Health, Centers for Disease Control	1 7 1
	and Prevention (CDC)	www.cdc.gov/niosh
	National Institute of Psychiatry "Ramon de la Fuente Muniz"	www.cdc.gov/niosh www.inprf.org.mx
	National Institute of Psychiatry "Ramon de la Fuente Muniz"  Office of the Australian Safety and Compensation Council, Department of Employment	www.inprf.org.mx
	National Institute of Psychiatry "Ramon de la Fuente Muniz"  Office of the Australian Safety and Compensation Council, Department of Employment and Workplace Relations	www.inprf.org.mx www.dewr.gov.au
	National Institute of Psychiatry "Ramon de la Fuente Muniz"  Office of the Australian Safety and Compensation Council, Department of Employment and Workplace Relations  School of Public Health, Fudan University	www.inprf.org.mx
	National Institute of Psychiatry "Ramon de la Fuente Muniz"  Office of the Australian Safety and Compensation Council, Department of Employment and Workplace Relations  School of Public Health, Fudan University  *Transportation Research & Injury Prevention Programme, Centre for Biomedical	www.inprf.org.mx www.dewr.gov.au www.shmu.edu.cn
	National Institute of Psychiatry "Ramon de la Fuente Muniz"  Office of the Australian Safety and Compensation Council, Department of Employment and Workplace Relations  School of Public Health, Fudan University  *Transportation Research & Injury Prevention Programme, Centre for Biomedical Engineering, Indian Institute of Technology	www.inprf.org.mx www.dewr.gov.au
	National Institute of Psychiatry "Ramon de la Fuente Muniz"  Office of the Australian Safety and Compensation Council, Department of Employment and Workplace Relations  School of Public Health, Fudan University  *Transportation Research & Injury Prevention Programme, Centre for Biomedical	www.inprf.org.mx www.dewr.gov.au www.shmu.edu.cn
Violence	National Institute of Psychiatry "Ramon de la Fuente Muniz"  Office of the Australian Safety and Compensation Council, Department of Employment and Workplace Relations  School of Public Health, Fudan University  *Transportation Research & Injury Prevention Programme, Centre for Biomedical Engineering, Indian Institute of Technology  Tunisian Institute for Occupational Health and Safety, Ministry of Social Affairs and Solidarity  Center for the Study of Violence - Núcleo de Estudos da Violência, University of Sao Paulo	www.inprf.org.mx www.dewr.gov.au www.shmu.edu.cn
Violence	National Institute of Psychiatry "Ramon de la Fuente Muniz"  Office of the Australian Safety and Compensation Council, Department of Employment and Workplace Relations  School of Public Health, Fudan University  *Transportation Research & Injury Prevention Programme, Centre for Biomedical Engineering, Indian Institute of Technology  Tunisian Institute for Occupational Health and Safety, Ministry of Social Affairs and Solidarity	www.inprf.org.mx  www.dewr.gov.au www.shmu.edu.cn  www.iitd.ac.in/tripp
Violence	National Institute of Psychiatry "Ramon de la Fuente Muniz"  Office of the Australian Safety and Compensation Council, Department of Employment and Workplace Relations  School of Public Health, Fudan University  *Transportation Research & Injury Prevention Programme, Centre for Biomedical Engineering, Indian Institute of Technology  Tunisian Institute for Occupational Health and Safety, Ministry of Social Affairs and Solidarity  Center for the Study of Violence - Núcleo de Estudos da Violência, University of Sao Paulo	www.inprf.org.mx  www.dewr.gov.au www.shmu.edu.cn  www.iitd.ac.in/tripp  www.nev.prp.usp.br
Violence	National Institute of Psychiatry "Ramon de la Fuente Muniz"  Office of the Australian Safety and Compensation Council, Department of Employment and Workplace Relations  School of Public Health, Fudan University  *Transportation Research & Injury Prevention Programme, Centre for Biomedical Engineering, Indian Institute of Technology  Tunisian Institute for Occupational Health and Safety, Ministry of Social Affairs and Solidarity  Center for the Study of Violence - Núcleo de Estudos da Violência, University of Sao Paulo  Centre for Public Health, Liverpool John Moores University	www.inprf.org.mx  www.dewr.gov.au www.shmu.edu.cn  www.iitd.ac.in/tripp  www.nev.prp.usp.br www.cph.org.uk
Violence	National Institute of Psychiatry "Ramon de la Fuente Muniz"  Office of the Australian Safety and Compensation Council, Department of Employment and Workplace Relations  School of Public Health, Fudan University  *Transportation Research & Injury Prevention Programme, Centre for Biomedical Engineering, Indian Institute of Technology  Tunisian Institute for Occupational Health and Safety, Ministry of Social Affairs and Solidarity  Center for the Study of Violence - Núcleo de Estudos da Violência, University of Sao Paulo  Centre for Public Health, Liverpool John Moores University  Centro de Investigación en Sistemas de Salud, Instituto Nacional de Salud Pública	www.inprf.org.mx  www.dewr.gov.au www.shmu.edu.cn  www.iitd.ac.in/tripp  www.nev.prp.usp.br www.cph.org.uk www.insp.mx

\*Also listed in appendix A

Source: Accessed online last on November 15 2007: www.who.int/collaboratingcentres/database/en