Reasons for and consequences of tooth loss in adults and elderly people in Brazil: a qualitative metasynthesis

Gabriel Fernandes Pellegrini Cortez (https://orcid.org/0000-0002-1518-8195) ¹ Gabriela Zanchi Barbosa (https://orcid.org/0000-0001-8099-0769) ² Luísa Helena do Nascimento Tôrres (https://orcid.org/0000-0003-0740-2785) ² Beatriz Unfer (https://orcid.org/0000-0002-8598-0671) ²

Abstract The objective was to analyze and systematize evidence reported in qualitative studies on the reasons and consequences of tooth loss in adults and elderly people in Brazil. A systematic review of the literature on qualitative research methods and a meta synthesis of the results were performed. The study population consisted of adults over 18 years of age and elderly people in Brazil. Searches were performed in the BVS, PubMed, Scopus, Web of Science, BBO, Embase, EBSCO and SciELO databases. The thematic synthesis identified 8 analytical themes regarding reasons for tooth loss and 3 analytical themes regarding consequences of tooth loss. Dental pain, care model, financial situation and desire for prosthetic rehabilitation were determining factors for extractions. There was recognition of negligence in oral care, and the naturalness of tooth loss was linked to old age. Missing teeth caused psychological and physiological impacts. It is imperative to verify whether the factors that cause tooth loss persist, and how much those factors influence decisions to extract teeth among current young and adult populations. It is necessary to change the care model through the inclusion and qualification of oral health care for the young and elderly adult populations; otherwise, the model of dental mutilation and the culture of edentulism will persist.

Key words Tooth loss, Adults, Elderly, Qualitative metasynthesis

¹ Centro Universitário de Patos de Minas. R. Maj. Gote 808, Caiçaras. 38700-107 Patos de Minas MG Brasil. jaws_gb@hotmail.com

jaws_gb@hotmail.com

² Universidade Federal de
Santa Maria. Santa Maria
RS Brasil.

Introduction

Despite the evolution of dentistry and method to prevent oral diseases, tooth loss is still a worrisome situation worldwide, especially in the adult and elderly populations. In Brazil, according to data from the last national epidemiological survey conducted in 2010, missing teeth corresponded to 45% and 92% of the components of the decayed, missing and filled teeth (DMFT) index, respectively, for these two age groups¹.

Studies with quantitative data on the high prevalence of missing teeth are found in the scientific literature and provide evidence of this situation^{2,3}. However, understanding the situations experienced by people in their daily life is better addressed with qualitative studies, which provide a deeper understanding of the perceptions, motivations, experiences and interpretations of individuals regarding the phenomena that affect their lives⁴⁻⁶.

Tooth loss causes a decrease in quality of life associated with functional impairments in chewing and phonation, and psychological and social changes, such as loss of self-esteem and social status. The prospect of oral rehabilitation contributes positively to a return to normality in terms of laughing, talking and enjoying eating⁷. However, the dissatisfaction of individuals with a removable prosthesis, especially when the device is instable and will not stay in place, can lead to frustration and delays in returning to an adequate social life and functional condition 8. In this regard, the public health system must ensure interventions to prevent and control oral diseases, especially for people with compromised general health, ethnic minorities and people with low income 9, and ensure that access to oral rehabilitation offered by the Unified Health System (UHS) is broad and of high quality8. To date, there are no studies in the national literature that summarize the Brazilian situation of tooth loss in adults and elderly individuals, analyzed from the point of view of qualitative research.

The guiding questions of this study were as follows: (1) What is the evidence, collected by qualitative studies, about the reasons for tooth loss in adults and elderly people in Brazil? (2) What is the meaning and impact of tooth loss on the lives of these people? Understanding the perceptions, circumstances and impacts of tooth loss in adults and elderly people is important for establishing prevention and treatment strategies for promoting the oral health of these population

groups and for adjusting the implementation of public oral health policies that exist in Brazil.

The objective of this study was to analyze and systematize the evidence collected by qualitative studies on the experiences of tooth loss in adults and elderly people in Brazil, considering the reasons for and consequences of tooth loss for these population groups.

Method

Design

This was a systematic review of qualitative studies that addressed tooth loss and the reasons for and consequences of tooth loss in the Brazilian adult and elderly populations, associated with the meta-synthesis of the results of these studies. A metasynthesis consists of the examination and rigorous interpretation of qualitative research and its findings, allowing the clarification of concepts, and standards and production of a new and integrative interpretation of individual investigations⁶.

Thematic synthesis was the method used, based on Thomas and Harden ¹⁰, to gather primary studies that analyze the phenomena experienced by people from their point of view. The systematic literature review followed the guidelines of the ENTREQ Statement¹¹ (Supplementary Material 1, available at: https://doi.org/10.48331/scielodata.32YFHD).

Search strategy

An electronic search was performed in the BVS, PubMed, Scopus, Web of Science, BBO, Embase, EBSCO and SciELO databases between May and September 2020 and between March and April 2021. The second search period was strategic to include and update the retrieval of articles in the databases. A manual search of electronically retrieved articles was also performed to ensure that relevant studies were not lost, but no articles were added.

The search terms were "elderly", "adults", "tooth loss", "loss of teeth", "self-perception", "edentulism", "access to health services", and "self-image" with the Boolean operator "OR", combined with "qualitative research" using the Boolean operator "AND". Health Sciences Descriptors (DeCS/MeSH) in Portuguese, English and Spanish in the Virtual Health Library¹² were used.

Selection criteria

The inclusion criteria applied to the studies were: primary studies with qualitative or mixed methods; Brazilian population aged 18 years or older; published in English, Portuguese, or Spanish, no time limit relative to the publication period. The exclusion criteria were as follows: quantitative research; population under 18 years of age; theses or dissertations; summaries of events; book chapter; editorials; language other than English, Portuguese, or Spanish.

In the identification stage, 2,176 articles were retrieved from the databases by three researchers (GC, GB and BU). The titles were placed in a word file, preserving the text formatting as an access link to the abstract and full text, and alphabetically organized in order to identify duplicated articles. Excluding duplicates, 1,182 articles remained, whose titles were evaluated and excluded those that identified a non-Brazilian population, those that studied population groups with diseases and conditions (such as diabetes, cancer and cleft lip and palate), literature reviews and one of the titles that appeared in two languages. From this first stage of screening, 269 articles remained. By evaluating the abstract, quantitative studies were excluded, studies focusing on topics such as prosthetic rehabilitation, obesity, nutritional status, and old age, leaving 99 studies to be analyzed in full text form.

Eligibility

After retrieving and reading the full texts (99), eligibility was based on the presence of answers to the research questions and quotations by the participants. However, at this stage, studies were found without approval from the Research Ethics Committee, lack of technical and scientific writing quality, absence of a qualitative method in the presentation of data, and in the analysis and interpretation of results, causing the exclusion of 79 studies. Then, 20 studies were chosen for the qualitative synthesis, which were further subjected to a methodological quality analysis using the JBI Critical Appraisal Checklist for Qualitative Research¹³. The Joanna Briggs Institute recommends that studies that meet the inclusion and exclusion criteria established in the research protocol should be evaluated considering methodological quality and the possibility of bias, both in the design and conduct of the study and in the analysis of results 13. The option to apply the analysis at this stage is because the methodological

evaluation questions present in the questionnaire are basic for eligibility (Supplementary Material 2, available at: https://doi.org/10.48331/scielodata.32YFHD).

The search, selection and retrieval of primary studies were performed by two independent researchers (CG and GB) and reassessed by a third researcher with experience in qualitative research (BU). The evaluation of the quality of the studies was performed by three researchers (GB, LT and BU). The differences between the evaluators were resolved by consensus.

Data extraction, analysis and synthesis

The thematic synthesis method recommended by Thomas and Harden¹⁰ was used for data extraction and analysis. The synthesis consisted of three stages: free coding of the data line by line, organization of free codes into areas (descriptive themes), and development of analytical themes.

In the first stage, two independent researchers (GB and BU) read the 20 selected primary studies, identified by number, focusing on the quotations by the participants. The testimonials were extracted, line by line, into an Excel spreadsheet, totaling 369 entries (rows). Each dataset (row) was identified by the article number of origin.

Subsequently, one or more free codes (word or expression) representative of the meaning and content of the testimonials were applied to the left of each line. As each line identified the data source, it was possible to verify the consistency of the interpretation and perform debugging, which resulted in 355 lines.

This step was performed by two researchers (GB and BU), independently, and then reassessed together to seek a consensus, generating new free codes. As some testimonials could contain more than 1 code, there was a total of 546 codes, which, using the functionality of the application, could be adapted when there were duplicates of words with the same meaning (e.g., speech/phonation; chewing/to chew/manducation) and organized to verify the quantity of each code. Four codes were excluded because they were not related to the objectives of this study (hunger, general health, old age, and material comfort), and two were counted twice due to typing errors (acces/ access and neglect/neglect), resulting in 540 free codes.

The next stage consisted of establishing descriptive themes. The similarities and differences of the codes were analyzed, so that it was possible to group them into related themes, which

received new denominations, characterizing an inductive process. This stage was performed independently by the two researchers and subsequently completed by consensus (Supplementary Material 3, available at: https://doi.org/10.48331/scielodata.32YFHD).

Analytical themes are characterized by "going beyond the content of the original articles"¹⁰. Thus, in the third stage, the descriptive themes were organized to answer the research questions of this study, allowing the emergence of analytical themes.

Results

Qualitative assessment of the primary studies

All studies (20) answered the questions involving coherence between the stated philosophical perspective and the research methodology; between the research methodology and research objectives, the methods used to collect data, and the representation and analysis of the data. They were also in accordance with current ethics committee criteria, and the conclusions were derived from the analysis or interpretation of the data. About the statement locating the researcher culturally or theoretically, and the researcher's influence on the research and vice versa, 15 studies did not answer these evaluation questions. In two studies the participants and their voices were not adequately represented. No study was excluded for the qualitative synthesis (Supplementary Material 2, available at: https://doi.org/10.48331/ scielodata.32YFHD).

Figure 1 shows the diagram of the study selection route, which resulted in 20 articles for qualitative synthesis.

Characteristics of the primary studies

The analyzed studies were published between 2005 and 2019, mostly with participants of both sexes, except for 2 in which only women were included, totaling 606 individuals older than 18 years of age. Most studies were conducted in the South region (n = 7), followed by the Southeast (n = 6) and Northeast (n = 5); one of the studies did not report the origin of the participants. The methods of data collection and analysis were semistructured interviews and content analysis (Table 1).

The grouping of free codes into related areas resulted in 16 descriptive themes (Supplementary

Material 3, available at: https://doi.org/10.48331/scielodata.32YFHD), which were organized and graphically represented in five hierarchical dimensions, as shown in Figure 2.

The thematic synthesis defined eight (n = 8) analytical themes related to the reasons for tooth loss, as shown in Figure 3.

According to the studies analyzed, the predominant reasons for tooth loss in adults and elderly people are barriers to dental care: transportation challenges and financial issues¹⁴⁻²⁵ and neglect or lack of information necessary for better oral health^{14-24,26-29}. Many adults and elderly people understand and accept the need for extraction for the reasons cited and consider the use of prosthesis necessary to facilitate speech^{15,16,18-20,26,27,29-32} and chewing^{15,16,18,20,26,27,29-32}, even though they may have problems adjusting or adapting to such devices^{16,18-21,26,27,30,31}. Another impact is related to aesthetics^{14,17-21,27,29-33}, with extractions interfering with employment^{14,29,33} and causing feelings of sadness^{17,20,26}.

Pain, mainly of dental origin, was one of the determining factors for access to a dental service. The treatment option was often extraction – an intentional option for pain relief – because removal would not cause more problems^{14,15,19-22,25,26,30-33}.

The financial situation of people who needed dental treatment largely determined the option for tooth extraction because this procedure was accessible. If the oral needs presented by people demanded conservative treatments, such options were not feasible from the financial point of view because they existed only through private services^{14,18-22,24,25}.

However, the care model in the public sector exerted a marked influence on tooth loss, either because public dental services essentially only offered certain treatments^{14,15,17,18,28} or because the dental surgeon determined which procedure would be performed, disregarding information about and options for the patient^{18-20,22,24}.

The intentional use of a prosthesis, as a desire, was one of the factors that contributed to tooth loss in this population group. This use is motivated mainly by aesthetic reasons, an important milestone in life, for the status (symbol) it conferred to its bearers and the distinction in receiving an apparatus for an important occasion, such as marriage^{17,22,28}.

There is recognition of the neglect of oral care but also the naturalness of tooth loss, linked to old age, resulting in feelings of resignation^{15,16,20,26,28,30}. Fear of dental treatment can be attributed to painful personal or third-party

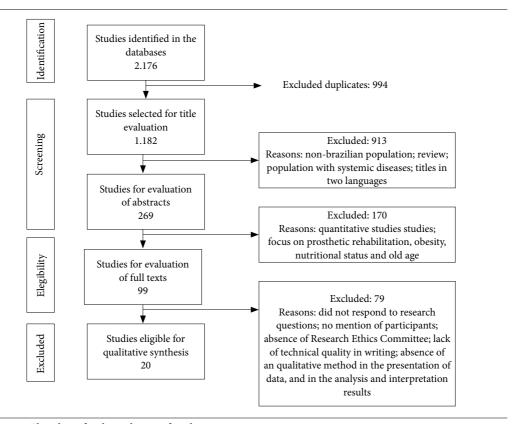


Figure 1. Flowchart for the inclusion of studies.

Source: Authors.

experiences coupled with a lack of information or even misinformation about oral health and dental treatment^{15,18,19,26,28}.

The consequences of tooth loss were summarized in three analytical themes and divided into subtopics, as shown in Figure 4.

The impact caused by tooth loss, observed in the studies, refers to the physiological repercussions caused by tooth loss related to chewing and phonation^{14-16,19,20,26,27,29-32}. Tooth loss also had an impact on the psychological aspects that manifest as sadness, shame, repulsion (relating to stigma and mutilation) relevant to appearance, affecting social and professional relationships, making it difficult to enter the labor market^{14,15,17,19,27,30,31-33}. In this regard, the apparent solution, through prosthetic rehabilitation, for many does not become a reality, as dissatisfactions persist mainly related to maladaptation, functional and/or aesthetic, which make chewing, phonation and aesthetics (smile) difficult^{16-21,26,28,30-33}.

Discussion

Using 20 qualitative studies on the subject, this study summarizes the reasons and consequences of tooth loss in adults and elderly people in Brazil.

The representation of descriptive themes configured the synthesis of studies related to tooth loss in adults and elderly (Figure 2). These themes do not directly address the answers to the research questions in this study, but they highlight important points about the phenomenon with regard to the meaning and impact, since both the reasons and the consequences of tooth loss are interposed in the dimensions represented by the descriptive themes. The analytical themes synthesized the answers to the research questions related to the experiences of tooth loss, which group access difficulties, deficiencies in public health services, lack of knowledge of forms of self-care, pain and mutilating practice, resignation in the face of oral

Table 1. Characteristics of the primary studies included in the analysis.

	of the primary st	Age		Technique/ Data		
Author/Year	Participants	Range	Uf	Collection Instrument	Data Analysis	
Vargas AMD et al.	12 women	28 to 65	MG	Semi-structured interview	Thematic analysis	
(2005)	8 men	years				
Ferreira AAA et al.	22 women	18 to 72	RN	Semi-structured interview	Thematic and lexical	
(2006)	8 men	years			content analysis	
Unfer B et al.	23	55 to 84	RS	Semi-structured interview	Discourse of the	
(2006)	participants*	years			collective subject	
Haikal DS et al.	18 women	61 to 80	NI	Semi-structured interview	Content analysis	
(2011)	12 men	and +				
Bitencourt FV et al.	50 women	35 to 74	RS	Open interview	Content analysis	
(2019)	16 men	years				
Fonseca, LLV et al.	15 women	29 to 50	MG	Semi-structured interview	Content analysis	
(2015)		years				
Bortoli FR <i>et al.</i> (2017)	6 women	NI	SC	Semi-structured interview	NI	
Souza e Silva ME <i>et al</i> .	9 women	37 to 73	MG	Interview	Content analysis	
(2010)	4 men	years	MIG	interview	Content unarysis	
Lima de Paula LML	7 women	Mean	MG	Semi-structured interview	Content analysis	
et al.	4 men	of 71.1	1,10	Seini structured interview	Content unaryon	
(2019)	111011	years				
Corrêa HW et al.	52 women	35 to 74	RS	Semi-structured interview	Content analysis	
(2016)	18 men	years				
Piuvezam, G et al.	36 women	60 years	RN	Focus group	Content analysis	
(2006)	eand men	and +		<i>5</i> 1	,	
Moreira TP et al.	31 women	27 to 61	CE	Open ethnographic	Hermeneutic-	
(2007)	and men	years		interview, participant	dialectic	
				observation		
Moimaz SAS et al.	3 women	68 to 77	SP	Semi-structured interview	Content analysis	
(2009)	2 men	years				
Bulgarelli AF <i>et al</i> .	14 women	65 to 74	SP	Directed interview	Discourse analysis	
(2012)	and men	years				
Ferreira AAA et al.	22 women	18 to 66	RN	Interview	Thematic content	
(2006)	8 men	years	D.C.	T.	analysis	
De Marchi RJ <i>et al.</i>	23 women	64 to 84	RS	Focus groups	Grounded theory	
(2012)	18 men	years	O.F.	0 1 1 1	0 1 .	
Saintrain MVL <i>et al.</i>	50 women	60-79	CE	Semi-structured	Content analysis	
(2012)	22 men	years	00	questionnaire	0 1 .	
Reis SCG et al.	26 women	60-90	GO	Semi-structured interview,	Content analysis	
(2006)	4 men	years	DC	observation	The amount is a small real to	
Goulart MA <i>et al.</i>	23 women	60 years	RS	Focus groups	Thematic analysis	
(2019)	18 men	and +	מת	Test americana	Diagona - Cal.	
Klippel R et al. (2012)	14 women	60 to 80	PR	Interviews	Discourse of the	
*37 * 6 * 1 * .	8 men	years			collective subject	

^{*} No information about sex; NI: not informed.

Source: Authors.

diseases, beliefs and values, use of prosthesis as a solution or object of desire, financial difficulties, among others^{14-17,20,31,33}. In this way, it was possible to elaborate a conceptual model, adapted from Petersen³⁴ that summarizes these interrelationships (Supplementary Material 4, available at: https://doi.org/10.48331/scielodata.32YFHD).

Sadness, shame, disgust, fear and resignation constituted the psychosocial dimension of the phenomenon studied, encompassing most of the

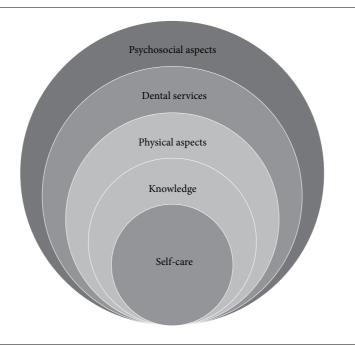


Figure 2. Diagram of the representative dimensions of the descriptive themes.

Source: Authors.

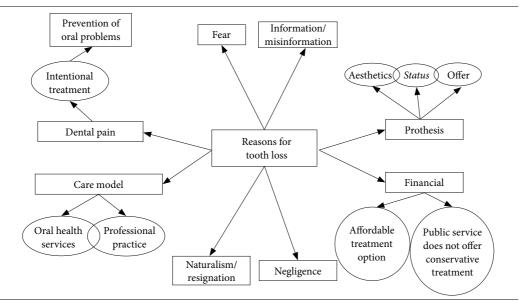


Figure 3. Analytical themes related to tooth loss defined by the thematic synthesis.

Note: connected circles indicate interactions between themes.

Source: Authors.

meanings and having a marked influence on the quality of life of these people³². The aspects related to dental services accentuated the difficulties

of access and a care model centered on mutilating practices²⁴, even though the principles of the Brazilian public health system include universal and

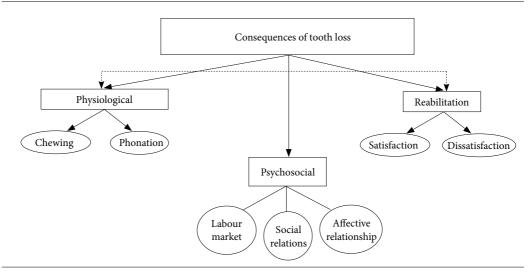


Figure 4. Analytical themes related to the consequences of tooth loss defined by the analytical synthesis.

Note: linked circles and dashed lines indicate interactions between themes.

Source: Authors

comprehensive access and a focus on preventive activities, without prejudice to curative activities.

When examining edentulism rates and projecting the situation for the years 2020, 2030 and 2040 in Brazil, Cardoso et al.35 state that edentulism is decreasing among young people and adults but will continue to increase in the coming decades among elderly individuals, and by 2040, among elderly individuals 86% will have edentulous arches. It is known that the elderly did not benefit from the fluoridation of public water supply and were exposed to a practice focused on extractions as a treatment for caries and periodontal disease35. The data extracted in our study reflect that the dental area has faced challenges regarding the population's awareness of the importance of maintaining natural teeth and modifying the cultural perception that losing teeth is part of the aging process.

Social inequalities impact the oral health of individuals, resulting in the low use of dental services, little or no access to restorative procedures and the search for dental treatment mainly for pain treatment and dental extraction, in addition to another important factor in this scenario: low coverage and resolution of public sector dental services³⁶⁻⁴¹. Studies show that this sector should enhance its response capacity^{14,15,17,21,22,24-26,31} but do not show that the population demands qualified care through the UHS.

The impact of tooth loss strongly affects self-esteem, social and personal interactions, and employability, as oral health represents, to a greater extent, the personal and social relationships of people than the object of dental care. Regarding functional aspects, problems with diction, words and phonemes hinder communication and oral expressions, and a lack of teeth decreases the effectiveness of chewing and leads people to consume soft foods, limiting the nutrition obtained from food⁴². These changes can have consequences on the overall health of individuals, compromise the quality of life and independence of individuals and further burden the health system.

The role of market dentistry cannot be ignored, with the large supply of rehabilitation products promising recovery of the oral state, attractiveness and self-esteem on totally different bases from their natural condition^{22,43}. Although oral rehabilitation can potentially benefit individuals with regard to their social and professional lives^{7,25,42,44}, it does not guarantee full recovery, both aesthetic and functional, because some problems persist. In this sense, precarious dentition is not related to damage to health but to an "ugly" tooth: damage to aesthetics^{17,23,32}.

In some manifestations, edentulism can be perceived as something natural to fate and as pragmatic for dealing with a dental situation^{45,46},

potentially revealing the lowest priority for oral health in the face of a life context marked by general health issues and economic and social issues and highlighting the value of professionals who listen to patients and provide guidance on options for maintaining a healthy mouth and teeth⁴⁷, and who seek ways to deal with popular beliefs about oral health and dental care⁴⁸. Although dental procedures can be performed with equipment, materials and techniques that allow almost painless treatments and less discomfort, the image of the dental surgeon is still linked to pain and fear⁴⁵.

Until the prevalence of caries among young people and adults is effectively reduced, there will be a generation of elderly people requiring prosthetic rehabilitation. The oral needs of this population cannot be neglected⁴⁹.

Population aging has been increasing but continues to be accompanied by the phenomenon of edentulism³⁵. This review, which systematized evidence from qualitative method studies, emphasizing the multiple aspects involved in tooth loss, is added to the other evidence obtained by statistical analysis of the results¹⁻³. In qualitative research, the criteria of reliability, validity and generalization cannot be applied in the same way as in quantitative research, thus, the use of tools to assess the methodological quality of primary studies strengthens the levels of evidence in research. In this sense, and based on this review, it is suggested that the researcher declare his influence on the research based on his beliefs and values and on his relationship with the study participants, since in the qualitative method the researcher is the main instrument of research by observing actions and contexts and reasoning based on human perception and understanding4.

Regarding the limitations of this study, we emphasize that aspects related to gender, social class or educational level were not analyzed, and these questions can be used for future research. The synthesized interpretation of the phenomenon produced sustained evidence in the studies included in the analysis and showed similar experiences and perceptions, but it is possible that other researchers indicate a different theoretical model to explain the phenomenon studied in this meta-synthesis. However, we agree with the arguments of Dixon-Woods et al.⁵⁰ when they point out that this would also occur with researchers of primary qualitative data.

Final considerations

The thematic synthesis of the reasons for tooth loss in the adult and elderly population of Brazil showed that a combination of factors was responsible for the dental mutilations that occurred in these generations. A combination that involved the subjects in a social, economic, cultural and psychological context characteristic of the country in which they lived and live. In a context typical of public and private services and health policies of the country at the time. In other words, the decision of an individual and/or an oral health professional to extract teeth was surrounded by influences, of greater or lesser weights, all driving decision-making. Dental pain conditioned decisions and limited alternatives: without conservative treatment, relief is achieved through extraction, when popular self-care practices were not enough, and is a financially accessible option. What is important today is determining whether these same factors persist and how much they still influence the decisions of both individuals and professionals and public and private dental care services.

The experience of partial or total edentulism can generate a combination of factors that affect people's quality of life, associating the impairment of functions, such as phonation and chewing, with impairment in social and affective relationships and in the job market. And the possibility of prosthetic rehabilitation, achieved with some difficulty by some people, may not bring back the full capacity of the physiological performance of a natural dental arch.

Considering the perspective that there will be a population of adults and elderly individuals with significant tooth loss, it is necessary to radically change the care model for the population. This is not an inversion of priority care for children and adolescents but of the inclusion and qualification of oral health care for the young adult and adult populations today. Without this action, we will continue in a model of repetitive restorative, dental mutilation, and a culture of edentulism. When the goal of comprehensive health care is sought, services cannot disregard the psychological and social aspects that impact the quality of life of people, requiring the expansion of care beyond the use of material technologies and the consolidation of policies and social and economic factors that reduce the risk of diseases and injuries.

Collaborations

GFP Cortez worked on research design, database survey and study selection. GZ Barbosa worked in the database survey, in the selection of studies and in the analysis and interpretation of the results. LHN Tôrres collaborated in the analysis and interpretation of the results, in writing and revising the final version of the article. B Unfer worked on research design, database survey and study selection, analysis and interpretation of results, and writing and revision of the final version of the article.

References

- Brasil. Ministério da Saúde (MS). SB Brasil 2010: Pesquisa Nacional de Saúde Bucal: resultados principais
 [Internet]. Brasília: MS; 2012. [acessado 2020 nov 27].
 Disponível em: http://bvsms.saude.gov.br/bvs/publicacoes/pesquisa_nacional_saude_bucal.pdf
- Peres MA, Barbato PR, Reis SCGB, Freitas CHSDM, Antunes JLF. Perdas dentárias no Brasil: análise da Pesquisa Nacional de Saúde Bucal 2010. Rev Saude Publica 2013; 47(Supl. 3):78-89.
- Nascimento S, Frazão P, Bousquat A, Antunes JLF. Condicões dentárias entre adultos brasileiros de 1986 a 2010. Rev Saude Publica 2013; 47(Supl. 3):69-77.
- Stake RE. Pesquisa qualitativa: estudando como as coisas funcionam. Porto Alegre: Editora Penso; 2011.
- Sandelowski M, Barroso J. Classifying the findings in qualitative studies. Qual Health Res 2003; 13(7):905-923
- Finfgeld-Connett D. Metasynthesis findings: potential versus reality. Qual Health Res 2014; 24(11):1581-1591.
- Nordenram G, Davidson T, Gynther G, Helgesson G, Hultin M, Jemt T, Lekholm U, Nilner K, Norlund A, Rohlin M, Grongberg KS, Tranaeus S. Qualitative studies of patients' perceptions of loss of teeth, the edentulous state and prosthetic rehabilitation: a systematic review with meta-synthesis. *Acta Odontol Scand* 2013; 71(3-4):938-952.
- Silva MES, Magalhães CS, Ferreira EF. Complete removable prostheses from expectation to (dis)satisfaction. *Gerodontology* 2009; 26(2):143-149.
- Griffin SO, Jones JA, Brunson D, Griffin PM, Bailey WD. Burden of oral disease among older adults and implications for public health priorities. Am J Public Health 2012; 102(3):411-418.
- Thomas J, Harden A. Methods for the thematic synthesis of qualitative research in systematic reviews. BMC Med Res Methodol 2008; 8:45.
- Tong A, Flemming K, McInnes E, Oliver S, Craig J. Enhancing transparency in reporting the synthesis of qualitative research: ENTREQ. BMC Med Res Methodol 2012; 12:181.
- Descritores em Ciências da Saúde. DeCS [Internet].
 São Paulo: BIREME/OPAS/OMS. 2017. [acessado 2021 nov 15]. Disponível em: http://decs.bvsalud.org
- Joanna Briggs Institute. Checklist for Systematic Reviews and Research Syntheses [Internet]. 2017. [cited 2020 nov 27]. Available from: https://joannabriggs.org/sites/default/files/2019-06/JBI_Critical_Appraisal-Checklist_for_Systematic_Reviews2017.docx
- Vargas AMD, Paixao HH. Perda dentária e seu significado na qualidade de vida de adultos usuários de serviço público de saúde bucal do Centro de Saúde Boa Vista, em Belo Horizonte. Cien Saude Colect 2005; 10(4):1015-1024.
- Ferreira AAA, Piuvezam G, Werner CWA, Alves MSCF. A dor e a perda dentária: Representações sociais do cuidado à saúde bucal. Cien Saude Colet 2006; 11(1):211-218.
- Haikal DSA, Paula AMB, Martins AMBEL, Moreira AN, Ferreira EF. Autopercepção da saúde bucal e impacto na qualidade de vida do idoso: uma abordagem quanti-qualitativa. Cien Saude Colet 2011; 16(7):3317-3329.

- Fonseca LLV, Nehmy RMQ, Mota JAC. O valor social dos dentes e o acesso aos serviços odontológicos. Cien Saude Colet 2015; 20(10):3129-3138.
- Bortoli FR, Moreira MA, Moretti-Pires RO, Botazzo C, Kovaleski DF. Percepção da saúde bucal em mulheres com perdas dentárias extensas. Saude Soc 2017; 26(2):533-544.
- Silva MES, Magalhães CS, Ferreira EF. Perda dentária e expectativa da reposição protética: estudo qualitativo. Cien Saude Colet 2010; 15(3):813-820.
- Paula LMLL, Sampaio AA, Costa JG, Gomes VE, Ferreira EF, Ferreira RC. The course from tooth loss to successful rehabilitation with denture: feelings influenced by socioeconomic status. SAGE Open Med 2019; 7:2050312119874232.
- Moreira TP, Nations MK, Alves MSCF. Dentes da desigualdade: marcas bucais da experiência vivida na pobreza pela comunidade do Dendê, Fortaleza, Ceará, Brasil. Cad Saude Publica 2007; 23(6):1383-1392.
- De Marchi RJ, Leal AF, Padilha DM, Brondani MA. Vulnerability and the psychosocial aspects of tooth loss in old age: a southern brazilian study. J Cross Cult Gerontol 2012; 27(3):239-258.
- Reis SCGB, Marcelo VC. Saúde bucal na velhice: percepção dos idosos, Goiânia, 2005. Cien Saude Colet 2006; 11(1):191-199.
- Goulart MA, Marchi RJ, Padilha DMP, Brondani MA, MacEntee MI. Beliefs about managing dental problems among older people and dental professionals in Southern Brazil. Community Dent Oral Epidemiol 2019; 47(2):171-176.
- Klippel R, Grden CRB, Pleis LE, Klippel YAM, Borges PKO. Saúde bucal de idosos de uma equipe de saúde da família no município de Ponta Grossa/PR. Odontol Clin-Cient 2012; 11(3):203-209.
- Unfer B, Braun K, Silva CP, Pereira Filho LD. Autopercepção da perda de dentes em idosos. *Interface* (Botucatu) 2006; 9(18):217-226.
- Moimaz SAS, Almeida MEL, Lolli LF, Garbin CAS, Saliba NA. Envelhecimento: análise de dimensões relacionadas à percepção dos idosos. Rev Bras Geriatr Gerontol 2009; 12(3):361-375.
- Bulgarelli AF, Pinto IC, Lorenzi CG, Villa TCS, Mestriner SF, Silva RC. Atenção primária à saúde e a construção de sentidos para a saúde bucal: leitura construcionista social sobre discursos de idosos. *Cien Saude Colet* 2012; 17(5):1347-1355.
- Ferreira AAA, Alves MSCF. Os sentidos da boca: um estudo de representações sociais com usuários dos serviços de saúde. Cad Saude Colet 2006; 14(1):19-30.
- Bitencourt FV, Corrêa HW, Toassi RFC. Experiências de perda dentária em usuários adultos e idosos da Atenção Primária à Saúde. Cien Saude Colet 2019; 24(1):169-180.
- Corrêa HW, Bitencourt FV, Nogueira AV, Toassi RFC. Saúde bucal em usuários da atenção primária: análise qualitativa da autopercepção relacionada ao uso e necessidade de prótese dentária. *Physis* 2016; 26(2):503-524.
- Saintrain MVL, Souza EHA. Impact of tooth loss on the quality of life. Gerodontology 2012; 29(2):e632-e636.

- 33. Piuvezam G, Ferreira AAA, Alves MSCF. Enfrentando as perdas dentárias na terceira idade: um estudo de representações sociais. Cad Saude Colet 2006; 14(4):597-614.
- 34. Petersen PE. Sociobehavioural risk factors in dental caries - international perspectives. Community Dent Oral Epidemiol 2005; 33(4):274-279.
- Cardoso M, Balducci I, Telles DM, Lourenço EJV, Nogueira Júnior L. Edentulismo no Brasil: tendências, projeções e expectativas até 2040. Cien Saude Colet 2016; 21(4):1239-1245.
- Silva ET, Oliveira RT, Leles CR. Fatores associados ao edentulismo funcional em idosos brasileiros. Comun Cienc Saude 2016; 27(2):129-138.
- 37. Bedos C, Levine A, Brodeur JM. How people on social assistance perceive, experience, and improve oral health. J Dent Res 2009; 88(7):653-657.
- Cronin M, Meaney S, Jepson NJA, Allen PF. A qualitative study of trends in patient preferences for the management of the partially dentate state. Gerodontology 2009; 26(2):137-142.
- 39. Chisini LA, Sarmento HR, Collares K, Horta BL, Demarco FF, Correa MB. Determinants of dental prosthetic treatment need: a birth cohort study. Community Dent Oral Epidemiol 2020; 49(5):394-400.
- Chaves SCL, Vieira-da-Silva LM. Inequalities in oral health practices and social space: An exploratory qualitative study. *Health Policy* 2008; 86(1):119-128.
- Nations MK, Nuto SAS. "Tooth worms", poverty tattoos and dental care conflicts in Northeast Brazil. Soc Sci Med 2002; 54(2):229-244.
- 42. Von Marttens A, Carvajal JC, Leighton Y, von Marttens MI, Pinto L. Experiencia y significado del proceso de edentulismo de adultos mayores, atendidos en un consultorio del servicio público chileno. Rev Clinica Periodoncia Implantol Rehabil Oral 2010; 3(1):27-33.
- 43. Exley C, Rousseau N, Donaldson C, Steele JG. Beyond price: individuals' accounts of deciding to pay for private healthcare treatment in the UK. BMC Health Serv Res 2012; 12:53.

- 44. McKenzie-Green B, Giddings LS, Buttle L, Tahana K. Older peoples' perceptions of oral health: "it's just not that simple". Int J Dent Hyg 2009; 7(1):31-38.
- 45. Hiramatsu DA, Tomita NE, Franco LJ. Perda dentária e a imagem do cirurgião-dentista entre um grupo de idosos. Cien Saude Colet 2007; 12(4):1051-1056.
- 46. Omar R, Tashkandi E, Abduljabbar T, Abdullah MA, Akeel RF. Sentiments expressed in relation to tooth loss: a qualitative study among edentulous Saudis. Int J Prosthodontics 2003; 16(5):515-520.
- 47. Sbaraini A, Carter SM, Evans RW, Blinkhorn A. Experiences of dental care: what do patients value? BMC Health Serv Res 2012; 12:177.
- 48. Gregory J, Gibson B, Robinson PG. The relevance of oral health for attenders and non-attenders: a qualitative study. Br Dent J 2007; 202(7):E18.
- Marques FP, Tôrres LHN, Bidinotto AB, Hilgert JB, Hugo FN, De Marchi RJ. Incidence and predictors of edentulism among south Brazilian older adults. Community Dent Oral Epidemiol 2017; 45(2):160-167.
- Dixon-Woods M, Cavers D, Agarwal S, Annandale E, Arthur A, Harvey J, Hsu R, Katbamna S, Olsen R, Smith L, Riley R, Sutton AJ. Conducting a critical interpretive synthesis of the literature on access to healthcare by vulnerable groups. BMC Medical Research Methodol 2006; 6:35.

Article submitted 08/03/2022 Approved 18/10/2022 Final version submitted 20/10/2022

Chief editors: Romeu Gomes, Antônio Augusto Moura da